

ASX RESOURCES SECTOR – Q2 2021 OPPORTUNITIES

By ROB MURDOCH FAUSIMM CP FAIG Principal Consultant.

This Presentation has been Prepared From

THE AUSTEX PACKAGE OF ASX RESOURCE OPPORTUNITIES REPORTS.

Subscription
Enquiries
Email <u>rob@austexresources.com</u>
Phone 0418712011



A PROFESSIONAL CRITIQUE OF EVERY ASX RESOURCE ANNOUNCEMENT EVERY COMMODITY EVERY DAY

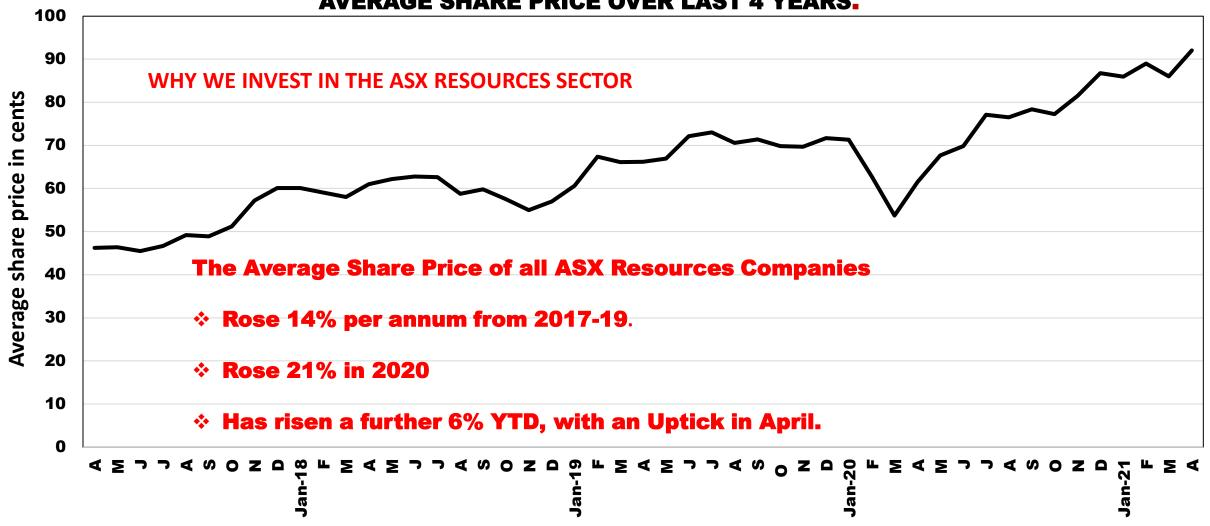


A WEEKLY LOOK AT RESOURCE COMMODITY PRICES AND HOW THE MARKET HAS RESPONDED.

WHY ARE WE ALL HERE TODAY - RESOURCES A GREAT PLACE TO INVEST

USTEX

ALL RESOURCE COMPANIES AVERAGE SHARE PRICE OVER LAST 4 YEARS.

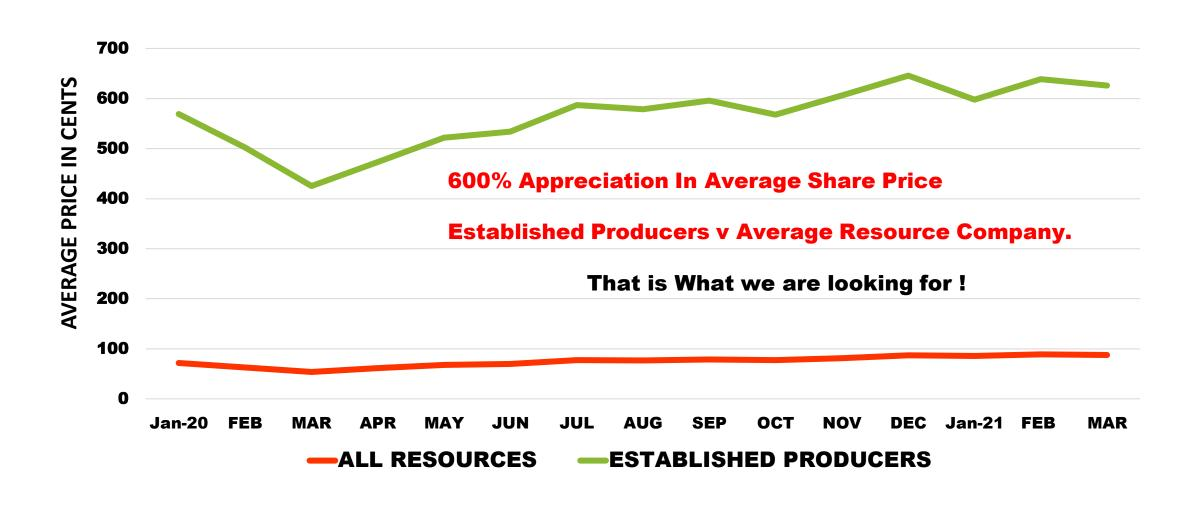


—ALL ASX RESOURCE COMPANIES

INFORMATION FROM – AUSTEXDATA



BRIDGING THE GAP BETWEEN ESTABLISHED PRODUCERS & THE AVERAGE ASX RESOURCE COMPANY





COMPANIES MENTIONED IN TODAYS REPORT WEDNESDAY 28th APRIL 2021

AUTHORED BY: ROB MURDOCH

rob@austexresources.com | austexresources.com

	GOLD & COPPER PROJECTS		GOLD 8	& COPPER PROJECTS (Conti	nued)		BULK, MINOR METALS URAI DAL & FERTILISER PROJECTS		OIL GAS, BAT	TERY & TECHNOLOGY N PROJECTS	IINERAL
AMD	ARROW MINERALS	G	PDI	PREDICTIVE DISCO	G	ALB	ALBION RESOURCES	A1	A4N	ALPHA HPA	C
AQD	AUSQUEST	F	PGD	PEREGRINE GOLD	A	ANX	ANAX METALS	C	AVL	AUSTRA''	*
AQX	ALICE QUEEN	E	PNX	PNX METALS	D	AOU	AUROCH MINERALS	F	AX8	OURNE	C
ARV	ARTEMIS RESOURC	F	RCR	RINCORN RESOUR	F	CDT	CASTLE MINERALS	G	CTHE	رد STAR HELIU	F
AUR	AURIS MINERALS	E	RDM	RED METAL	G	CNJ	CONICO LIMITED	TAK	ES.	CENTRAL PETROL	C
BCN	BEACON MINERALS	В	RDN	RAIDEN RESOURC	G	CPN	CASPINE		CUE	CUE ENERGY	В
СТМ	ARROW MINERALS AUSQUEST ALICE QUEEN ARTEMIS RESOURC AURIS MINERALS BEACON MINERALS CENTAURUS METAL CARAWINE RESOUR FOCUS MINERALS GREAT BOULDER GATEWAY MINING KINGFISHER MINING KULA GOLD MACHINERALS LEW AGE EXPLORAT NEXUS MINERALS	F	RMS	RAMELIUS RESO	В	DKM	ACH PRO	C	схо	CORE LITHIUM	С
cwx	CARAWINE RESOUR	F	SCN	SCORPION MINER	G	N AS	COUNTER RESOU	G	EXR	ELIXIR ENERGY	F
FML	FOCUS MINERALS	E	SFR	SANDFIRE RESO	UNIT	, ıN	FIN RESOURCES	A	FAR	FAR LIMITED	A
GBR	GREAT BOULDER	E	SI6	SICOPPOR	F	G1A	GALENA MINING	D	HXG	HEXAGON ENERG	C
GML	GATEWAY MINING	E	SMI	OUT O'vERA	E	GWR	GWR GROUP	В	LPD	LEPIDICO LIMITED	C
KFM	KINGFISHER MINING	F	OINI	JUREFIRE RESOUR	F	IGO	IGO LIMITED	В	LRS	LATIN RESOURCES	E
KGD	KULA GOLD	10	11N	TNT MINES	G	IMA	IMAGE RESOURCES	В	MAY	MELBANA ENERG	F
MKG	MISHEN	E	TMR	TEMPUS RESOUR	I	LEG	LEGEND MINING	F	XST	XSTATE RESOURC	A
MM	ISTEX ING	В	TMZ	THOMSON RESOU	E	LSR	LODESTAR MINER	F			
NA'	eW AGE EXPLORAT	G	WAF	WEST AFRICAN	В	МТВ	MT BURGESS MININ	C			
NXM	NEXUS MINERALS	E	WRM	WHITE ROCK MIN	G	PAM	PAN ASIA METALS	E			
						RTR	RUMBLE RESOURC	н			
						SMR	STANMORE COAL	В			
						TI1	TOMBADOR IRON	C			

AUSTEX DAILY REPORT SECTIONS

A= New deals

A1 = New Listings

B = Production

C = Project Appraisal

D = Resource/Reserves

E = Drill intersections

F = Drilling in progress/planned

G =Targeting Exploration

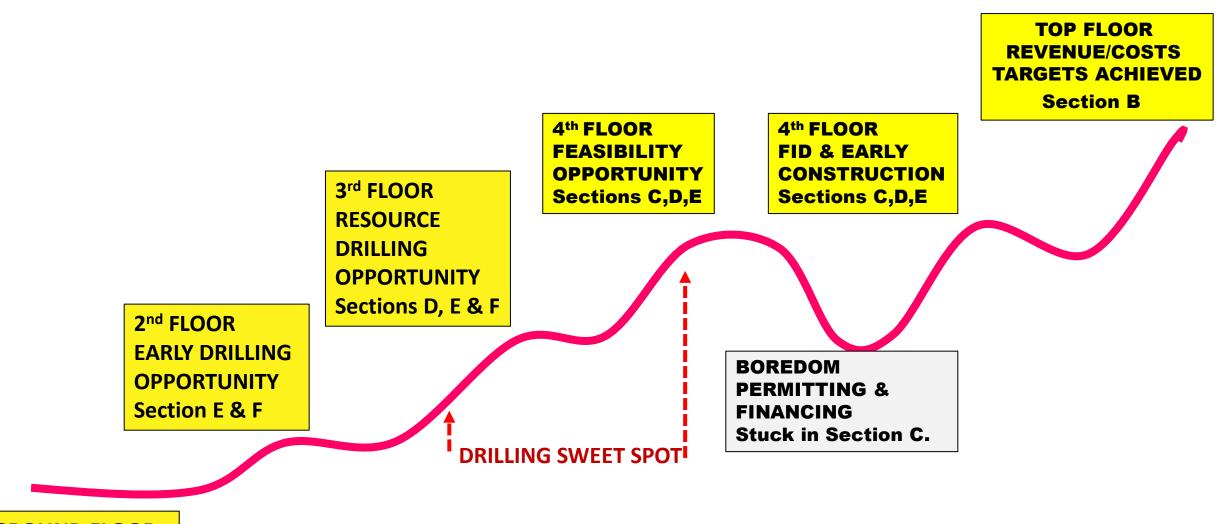
H = Capital Raisings

I = Debt Corporate

P = Investor Presentations.

THE TYPICAL SHARE PRICE CURVE AS A RESOURCE PROJECT PROGRESSES



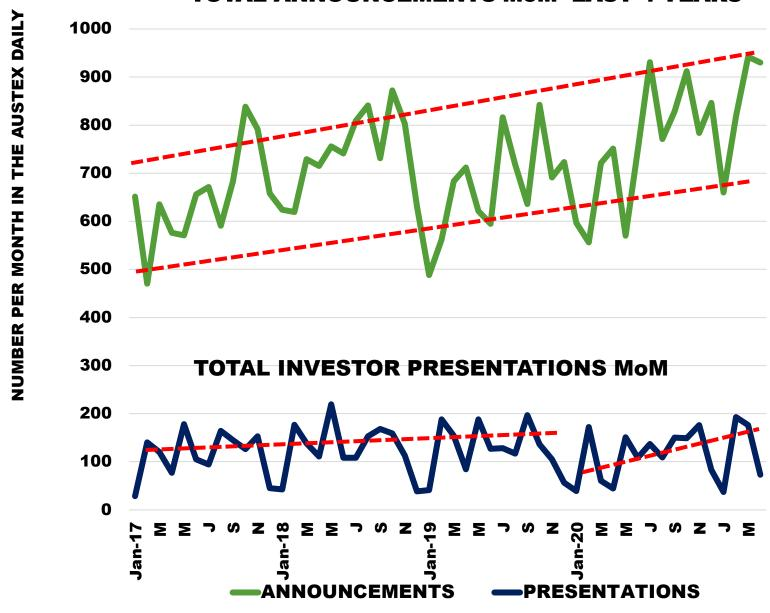


GROUND FLOOR
OPPORTUNITY
Section A.A1,G,H

AUSTEX DAILY – Keeps busy people informed across the Market On the key outcomes without the promotional bull.

AUSTEX DAILY CONTENT

TOTAL ANNOUNCEMENTS MoM -LAST 4 YEARS

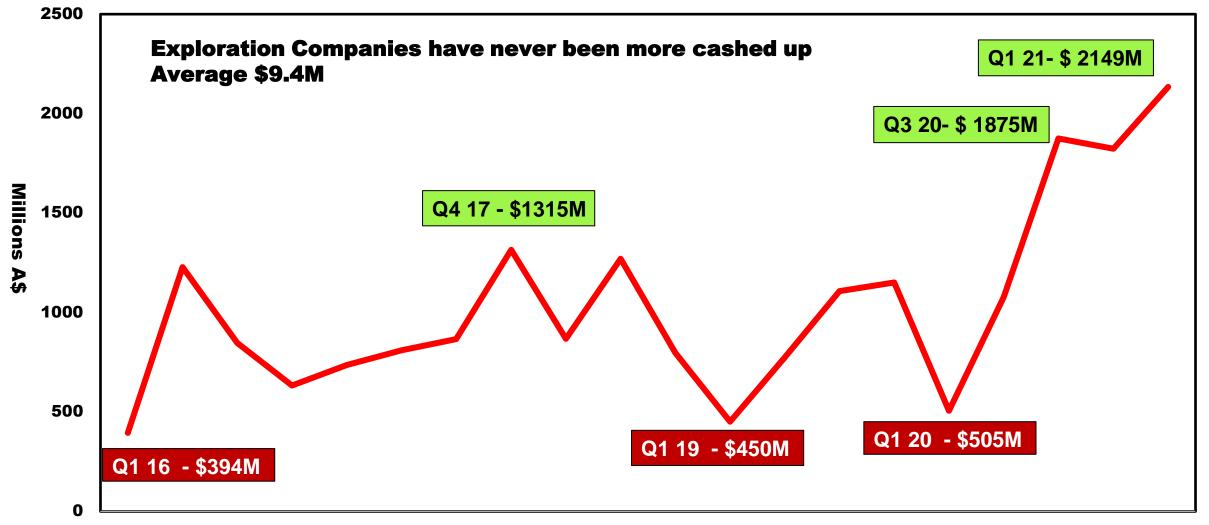




- The AUSTEX DAILY reviews & summarises every technical ASX Project announcement & Every Investor Presentation.
- AROUND 6% GROWTH pa in Announcements.
- 45,000 TO DATE, Made up of 38,600 announcements & 6,500 Investor Presentations.

APPENDIX 5B - TOTAL CAPITAL RAISING - ASX RESOURCE COMPANIES Last 5 years



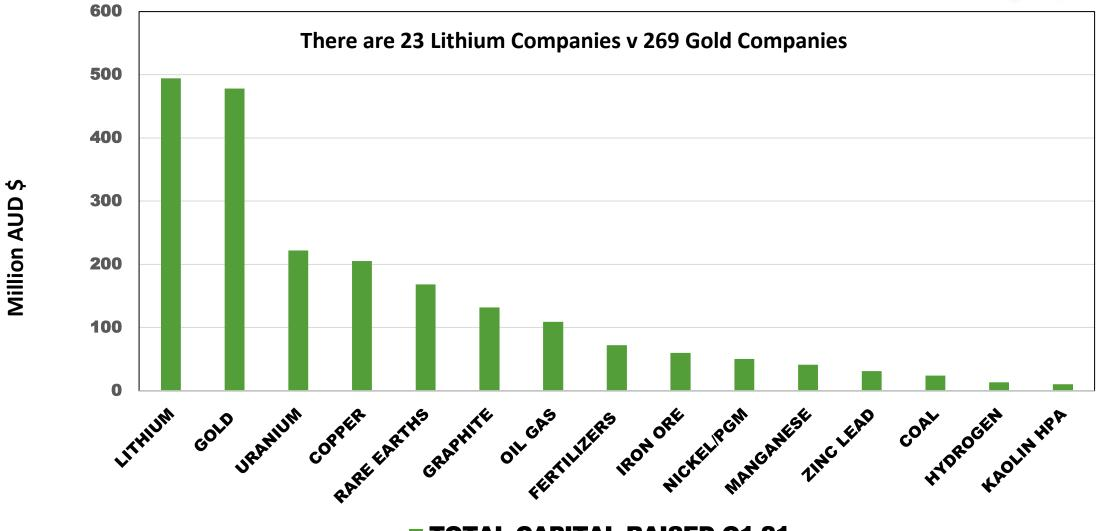


Q1 16 Q2 16 Q3 16 Q4 16 Q1 17 Q2 17 Q3 17 Q4 17 Q1 18 Q2 18 Q4 18 Q1 19 Q2 19 Q3 19 Q4 19 Q1 20 Q2 20 Q3 20 Q4 20 Q1 21

—TOTAL CAPITAL RAISING

CAPITAL RAISING Q1 21 – By COMMODITY FOCUS





■ TOTAL CAPITAL RAISED Q1 21



BIG MONEY RAISERS ON THE ASX Q1 21

BIG MONEY FOR LITHIUM EXPLORERS						
PLL	PEIDMONT LITHIUM	USA	122530			
VUL	VULCAN ENERGY	GERMANY	120533			
INR	IONEER	USA	80000			
СХО	CORE EXPLORATION	NTH TERR	41437			
AGY	ARGOSY MINERALS	ARGENTINA	30000			
LKE	LAKE RESOURCES	ARGENTINA	25725			
INF	INFINITY LITHIUM	SPAIN GAB	16434			
GLN	GALEN LITHIUM	ARGENTINA	12638			

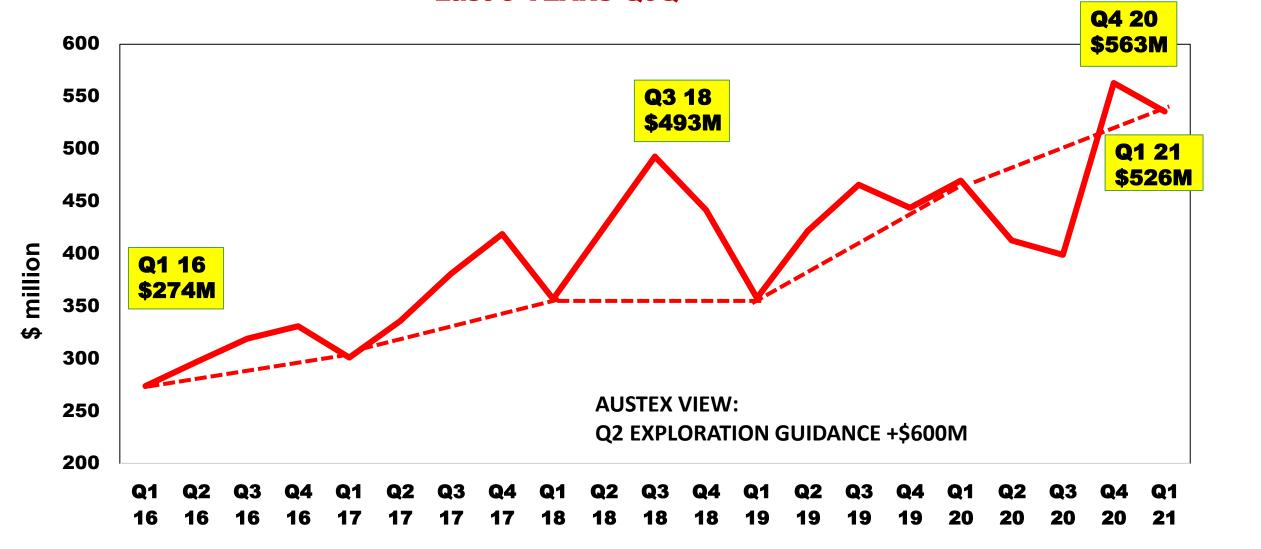
BIG MONEY FOR GOLD EXPLORERS						
GPR	GEOPACIFIC RESOURCES	PNG CAM FIJI	123494			
TUL	TULLA RESOURCES	WEST AUST	78300			
SVL	SILVER MINES	NSW	30752			
CAI	CALIDUS RESOURCES	WEST AUST	15739			
KIN	KIN MINES	WEST AUST	12839			
MM8	MEDALLION METALS	WEST AUST	12504			
OZM	OZAURUM RESOURCES	WEST AUST	12000			
BRV	BIG RIVER GOLD	BRAZIL	11787			

	BIG MONEY FOR URANIUM	I EXPLORERS	
PDN	PALADIN ENERGY	NAMIBIA	146427
DYL	DEEP YELLOW	NAMIBIA	45236
LOT	LOTUS RESOURCES	MALAWI	14557
BMN	BANNERMAN RESOURCES	NAMIBIA	12000

BIG MONEY FOR COPPER EXPLORERS					
CYM	CYPRIUM METALS	WEST AUST	90000		
KGL	KGL RESOURCES	NTH TERR	21574		
PEX	PEEL MINING	NSW	18550		
EM2	EAGLE MOUNTAIN MINING	USA	11202		
VMS	VENTURE MINERALS	WEST AUST	10011		



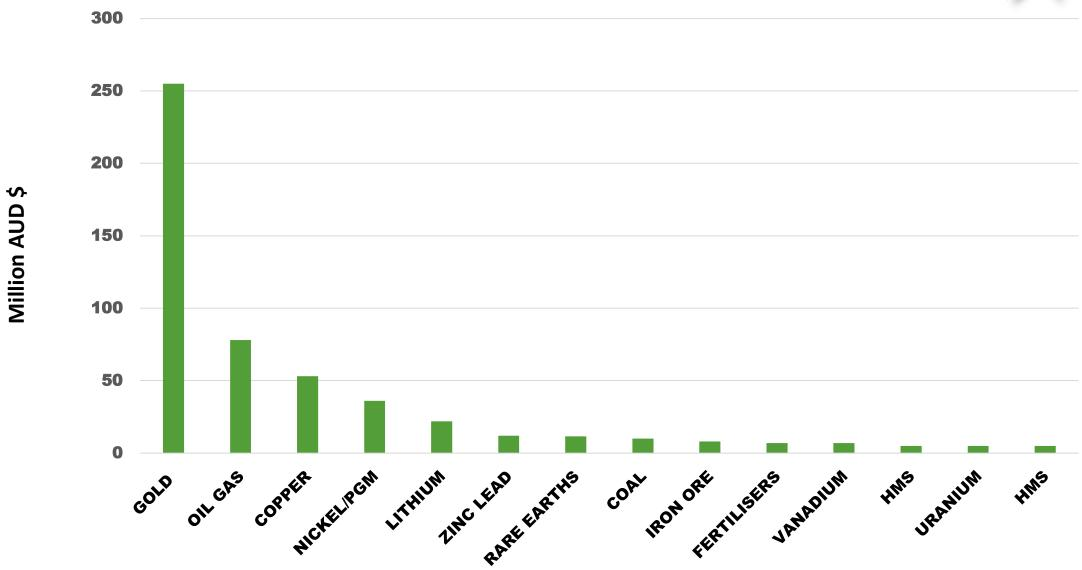




TRACKING Q1 EXPLORATION TOTAL

COMMODITIES EXPLORATION EXPENDITURE Q1 21

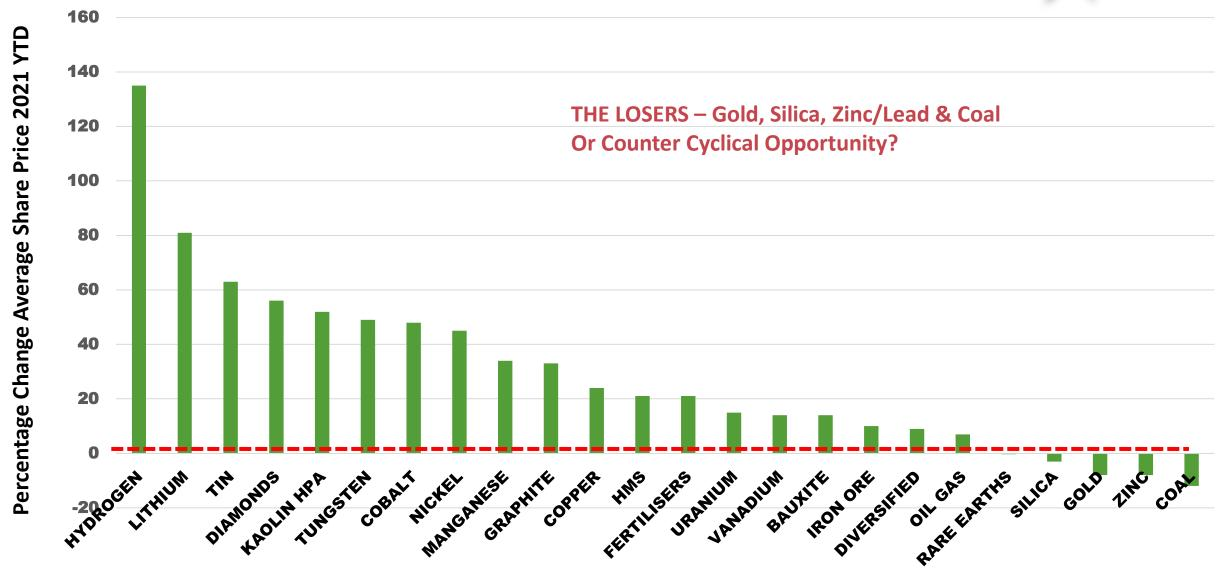




■ TOTAL EXPLORATION \$ Millions

SHARE PRICE CHANGE 2021 YTD





■ Percentage Average Share Price Change 2021

BIGGEST WINNERS 2021 YTD - ITS BEAUTIFUL BEING GREEN HYDROGEN & ZERO EMISSION PROMISES





China WINNER, WINNER

Atmosphere LOSER, LOSER

Exporting
Our Carbon,
sulphur,
trichlorides
etc

CODE	3 MONTHS PRICE RISE	THE PROMISE
PRL	1477%	Combining Renewables Gas & Blue Hydrogen – Coastal WA
QEM	213%	Hydrogen from Toolebuc Oil Shales Qld
PH2	201%	Hydrogen Distribution Outlets E Coast Australia
LIO	160%	Examining Hydrogen Potential Indonesia & Australia
VUL	160%	Planning Zero Emission Geothermal + Lithium Brine – Germany
RLT	115%	Planning to produce Hydrogen/Helium Sth Africa
HXG	100%%	Planning Hydrogen from Pedirka Basin NT
RLC	51%	Plan to produce Iron Ore using Biomass WA.
IRD	41%	Planning to produce Green Iron Ore Pellets Eyre Pen - SA

CLEAN GREEN PROMISE AVERAGE SHARE PRICE RISE 2021 IS +280%

COMPARED TO THE AVERAGE FOR ALL RESOURCE COMPANIES + 6%

AUSTEX DOES NOT RECOMMEND ANY COMPANIES

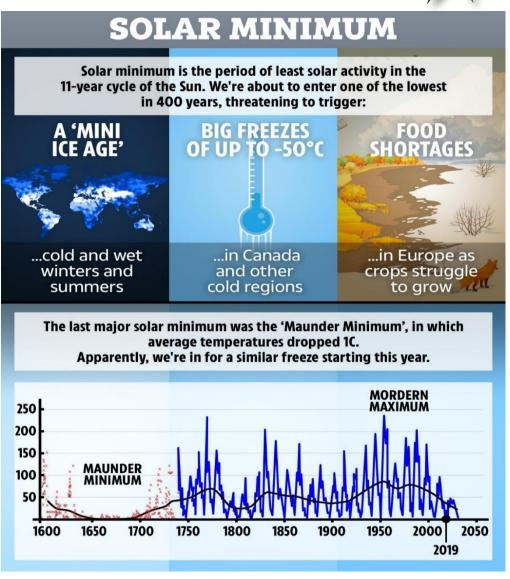
COAL MIGHT BE AN OPPORTUNITY - DOWN 2% 2021 TO DATE



WORSE HIT 2021 TO DATE					
ATU	ATRUM COAL	CANADA	-80.0%		
MR1	MONTEM RESOURCES	CANADA	-45.8%		
TER	TERRACOM	QLD MONG	-43.5%		
CRN	CORONADO GLOBAL	QLD USA	-35.8%		

THE OTHER LOCAL PLAYERS - 2021 TO DATE				
WHC	WHITEHAVEN COAL	NSW QLD	-20.5%	
NHC	NEW HOPE CORP	QLD NSW	-16.6%	
SMR	STANMORE COAL	QUEENSLAND	-13.2%	
YAL	YANCOAL	NSW QLD	-11.5%	
ВСВ	BOWEN COKING COAL	QUEENSLAND	53.3%	

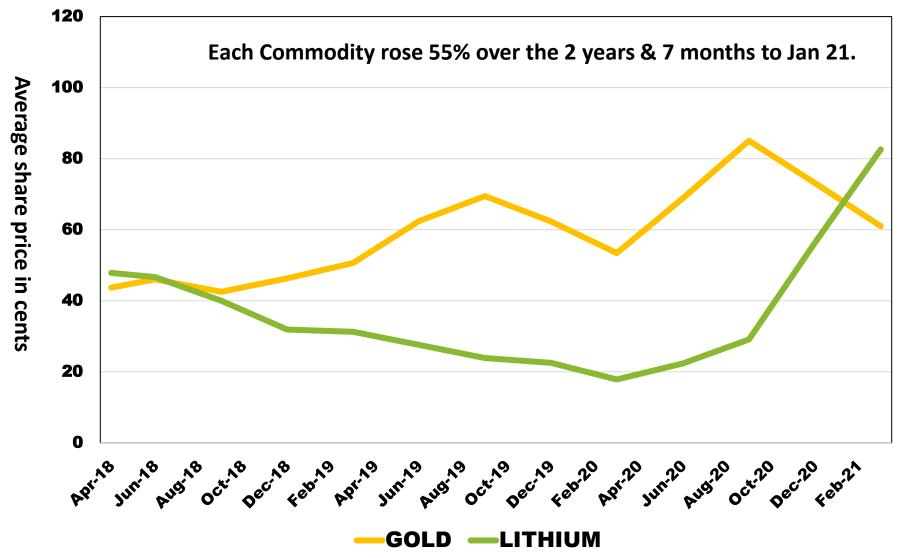
- * COAL USED IN ALL RENEWABLE EQUIPMENT
 - **PRODUCTION TO PEAK 2030+**
- *** WILL CONTINUE TO FUND QLD PUBLIC NEEDS.**



AUSTEX DOES NOT RECOMMEND ANY COMPANIES

COMPARING AVERAGE SHARE PRICE GOLD & LITHIUM – Last 3 years.





The different pathways -

GOLD – Steady Rise with periodic Peaks dependent upon Investors take on Global Stability.

LITHIUM – Similar increase from Jun 18 to Jan 21. The Price is affected by the Market's perception of Supply/Demand.

INFORMATION FROM – AUSTEXDATA

RECENT LISTINGS - SHARE PRICE CHANGE SINCE LISTING



LIST	TED 3-6 Months Ago	- Price Chan	ige since 29 th	Jan 21
CPN	CASPIN RESOURCES	WEST AUST	NICKEL	17.1%
DEX	DUKE EXPLORATION	QLD	COPPER Au Ag	12.5%
COD	CODA RESOURCES	STH AUST	COPPER	9.7%
AUN	AURUMIN LIMITED	WEST AUST	GOLD	9.4%
KFM	KINGFISHER MINING	WEST AUST	COPPER Au	6.5%
WAK	WA KAOLIN	WEST AUST	HPA KAOLIN	2.9%
МНК	METAL HAWK	WEST AUST	GOLD	-5.8%
WSR	WESTAR RESOURCES	WEST AUST	GOLD	-12.5%
ERW	ERRAWARRA RESOURC	WEST AUST	NICKEL	-13.6%
RCR	RINCON RESOURCES	WEST AUST	GOLD Cu	-15.6%
NMR	NATIVE MINERALS	QUEENSLAND	COPPER Au	-15.7%
DM1	DESERT METALS	WEST AUST	NICKEL	-15.8%
TI1	TOMBADOR IRON	BRAZIL	IRON ORE	-18.9%
MEG	MEDADO GOLD	ETHOPIA	GOLD	-20.0%
AGC	AUSTRALIAN GOLD C	NSW	GOLD COPPER	-21.4%
PF1	PATHFINDER RESOURCE	ARGENTINA	GOLD	-27.9%
врм	BPM MINERALS	WEST AUST	GOLD Ni	-28.6%
BNZ	BENZ MINING	CANADA	GOLD Cu	-29.2%
АКО	AKORA RESOURCES	MADAGASCAR	IRON ORE	-29.8%
PRS	PROSPECH LIMITED	SLOVAKIA	GOLD	-32.5%

LIS	STED 2-3 Months Ago	– Price Chan	ge since 26th	Feb 21
AWJ	AURIC MINING	WEST AUST	GOLD	5.6%
M24	MAMBA RESOURCES	WESTAUST	GOLD	-2.1%
PVW	PVW RESOURCES	WEST AUST	GOLD	-15.6%
OZM	OZAURUM RESOURCES	WEST AUST	GOLD	-15.8%
LIS	STED 1 -2 Months Ago	-Price Char	nge since 26 th l	Mar 21
TUL	TULLA RESOURCES	WESTAUST	GOLD	14.0%
MM8	MEDALLION METALS	WEST AUST	GOLD	2.0%
GEN	GENMIN LIMITED	GABON	IRON ORE	0.0%
вмо	BASTION MINERALS	CHILE	GOLD Ag Cu	-9.1%
FRB	FIREBIRD METALS	WEST AUST	MANGANESE	-25.0%
LISTED	- Less than 1 month –	One Week P	rice Change to	23 rd Apr 21
PGD	PEREGRINE RESOURCES	WEST AUST	GOLD	0.0%
ксс	KINCORA COPPER	NSW	COPPER GOLD	-1.9%
TG1	TECHGEN METALS	WEST AUST	COPPER GOLD	-3.6%
92E	92 ENERGY	CANADA	URANIUM	-11.9%

AUSTEX DOES NOT RECOMMEND ANY COMPANIES

ASX RESOURCES MARKET PREFORMANCE 2021 YTD – BY MARKET CAP QUARTILE



QUARTILE	MARKET CAP RANGE \$A	LAST 4 MONTHS	
FIRST	+115M	+35.5%	I OWED DIEK
SECOND	+36-115M	+16.5%	LOWER RISK
THIRD	+14-36M	+5%	
FOURTH	-14M	-2.2%	HIGHER RISK

THE TOP HALF OF THE ASX RESOURCE BY MARKET CAP – GENERALLY PROVIDES LESS PROJECT RISK & ON AVERAGE BETTER RETURNS.

2nd QUARTILE TO 1ST QUARTILE YEAR TO DATE

AUSTEX	7

CODE	COMPANY	MARKET CAP 30 th APR 21	% CHANGE	CODE	COMPANY	MARKET CAP 30 th APR 21	% CHANGE
LKE	LAKE RESOURCES	336.89	458.6%	DNK	DANAKALI	155.05	54.4%
88E	88 ENERGY	314.15	270.4%	BMN	BANNERMAN RESOURCES	154.59	53.0%
RTR	RUMBLE RESOURCES	313.99	413.0%	NWC	NEW WORLD COBALT	149.84	101.7%
EXR	ELIXIR PETROLEUM	299.15	219.1%	PEK	PEAK RESOURCES	148.53	43.1%
KGL	KGL RESOURCES	290.34	220.3%	RXM	REX MINERALS	145.70	127.8%
VXR	VENTUREX RESOURCES	277.22	451.2%	EMN	EUROMANGANESE	145.01	97.5%
EGR	ECOGRAF	261.62	322.8%	ORN	ORION MINERALS	140.25	58.0%
VML	VITAL METALS	253.41	201.2%	AHQ	ALLEGIANCE COAL	134.45	97.6%
EM2	EAGLE MOUNTAIN MINING	242.32	258.7%	AZY	ANTIPA MINERALS	133.09	18.8%
STA	STRANDLINE RESOURCES	217.66	113.5%	VMS	VENTURE MINERALS	132.07	134.1%
DYL	DEEP YELLOW	212.98	86.6%	GCY	GASCOYNE RESOURCES	131.70	22.1%
GLN	GALEN LITHIUM	199.66	149.4%	LOT	LOTUS RESOURCES	128.26	26.9%
CEL	CHALLENGER EXPLORATION	197.92	74.8%	BCN	BEACON MINERALS	125.28	12.0%
FYI	FYI RESOURCES	189.45	162.4%	TGN	TUNGSTEN MINING	121.89	26.6%
GPR	GEOPACIFIC RESOURCES	184.62	96.2%	ZEO	ZEOTECH LIMITED	121.81	64.3%
FEX	FENIX RESOURCES	175.11	75.9%	IXR	IONIC RARE EARTHS	121.31	158.6%
LCK	LEIGH CREEK ENERGY	165.54	47.9%	TNG	TNG LIMITED	121.20	11.1%
MGT	MAGNETITE MINES	161.34	303.5%	WKT	WALKABOUT RESOURCES	118.71	151.9%

ALSO, EACH WEEK IN THE AUSTEX LITE



TABLE 9 – TOP HALF BY MARKET CAP ONLY BIGGEST FALLS – OVER THE LAST MONTH

CODE	COMPANY	LOCATION	COMMODITY	% SHARE PRICE FALL 1 MONTH	MARKET CAP \$M
LCY	LEGACY IRON ORE	WEST AUST	GOLD IRON	-48.1%	1.4
TER	TERRACOM	QLD MONG	COAL	-39.3%	8.8
AOU	AUROCH MINERALS	WA SA	NICKEL ZINC	-34.4%	20
AZS	AZURE MINERALS	WEST AUST	NICKEL	-32.2%	30.5
INF	INFINITY LITHIUM	SPAIN GABON	LITHIUM	-32.0%	17
GAL	GALILEO MINING	WEST AUST	GOLD	-30.6%	25
ВСК	BROCKMAN MINING	WEST AUST	IRON	-30.0%	3.5
AGY	ARGOSY MINERALS	ARGENTINA	LITHIUM	-30.0%	10.5
PEN	PENINSULA ENERGY	USA WYOMING	URANIUM	-30.0%	10.5
AAR	ANGLO AUSTRALIAN	WEST AUST	GOLD	-27.7%	9.4

OPPORTUNITY TO DISCUSS WITH YOUR ADVISOR