



DAILY RESOURCES OPPORTUNITIES REPORT

AUTHORED BY: ROB MURDOCH FAusIMM (CP - Geology & Management) FAIG @austexresources.com | austexresources.com

#### ASX RESOURCES SECTOR - 2021 OPPORTUNITIES

.

By ROB MURDOCH FAusIMM CP FAIG Principal Consultant. A PROFESSIONAL CRITIQUE OF EVERY ASX RESOURCE ANNOUNCEMENT EVERY COMMODITY EVERY DAY

This Presentation has been Prepared From THE AUSTEX PACKAGE OF ASX RESOURCE OPPORTUNITIES REPORTS.

> Email <u>rob@austexresources.com</u> Phone 0418712011



A WEEKLY LOOK AT RESOURCE COMMODITY PRICES AND HOW THE MARKET HAS RESPONDED.

#### WHY ARE WE ALL HERE TODAY -

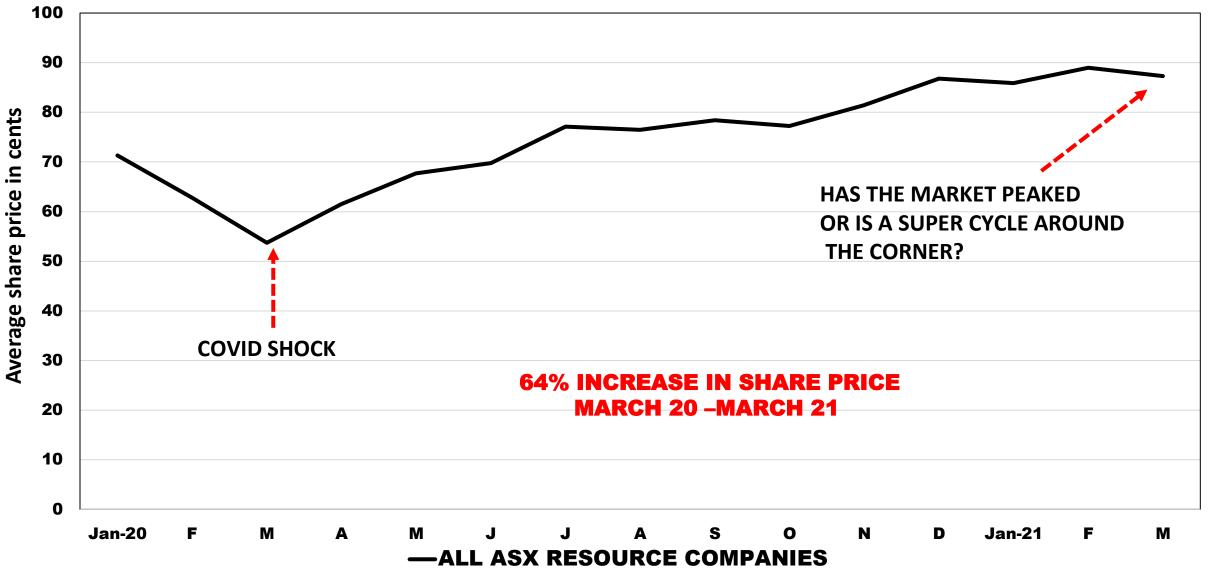


# ALL RESOURCE COMPANIES AVERAGE SHARE PRICE OVER LAST 4 YEARS.



# ALL RESOURCE COMPANIES 2020 & 2021 YTD

EX



**INFORMATION FROM – AUSTEXDATA** 

# WHICH COMMODITIES HAVE PREFORMED THE BEST YTD?



| BATTERY/<br>TECHNOLOGY                                | 3 MTHS<br>CHANGE | ENERGY /COAL | 3 MTHS<br>CHANGE | METALS      | 3 MTHS<br>CHANGE | OTHER       | 3 MTHS<br>CHANGE |
|---|------------------|--------------|------------------|-------------|------------------|-------------|------------------|
| GRAPHITE  | +114%            | URANIUM      | +40%             | HMS         | +36%             | DIAMONDS    | +42%             |
| TIN   | +85%             | OIL GAS      | + 38%            | TUNGSTEN    | +31%             | FERTILIZERS | +28%             |
| LITHIUM   | +83%             | COAL         | -4%              | IRON ORE    | +29%             | DIVERSIFIED | +8%              |
| COBALT  | +82%             |              |                  | MANGANESE   | +22%             | SHELLS      | +3%              |
| RARE EARTHS   | +54%             |              |                  | NICKEL/PGM  | +19%             | GEN/ROYALTY | -18%             |
| HPA KAOLIN  | +42%             |              |                  | COPPER      | +12%             |             |                  |
| SILICA SAND   | +23%             |              |                  | ZINC/LEAD   | +6%              |             |                  |
| VANADIUM  | +6%              |              |                  | GOLD/SILVER | +3%              |             |                  |
|   |                  |              |                  | BAUXITE     | -0.1%            |             |                  |
| Average   | +61%             | Average      | +25%             | Average     | +18%             | Average     | 13%              |
| THE AVERAGE FOR ALL RESOURCE COMPANIES 2021 YTD +20 % |                  |              |                  |             |                  |             |                  |



|                      | SHARE PRICE CHANGE | COMMODITY PRICE CHANGE |
|----------------------|--------------------|------------------------|
| LITHIUM CARBONATE    | 86.3%              | 83%                    |
| COBALT               | 64.9%              | 82%                    |
| TIN                  | 50.9%              | 85%                    |
| VANADIUM             | 44.4%              | <b>6%</b>              |
| OIL (BRENT)          | 35.3%              | 38%                    |
| COKING COAL (HCC)    | 22.0%              | 4%                     |
| COPPER               | 17.1%              | 12%                    |
| MANGANESE ORE (37%)  | 12.8%              | 22%                    |
| IRON ORE (62% FINES) | 9.1%               | 29%                    |
| ALUMINUM             | 8.9%               | -0.1%                  |
| ZINC                 | 1.6%               | 6%                     |
| NICKEL               | -0.7%              | 19%                    |
| URANIUM              | -9.8%              | 6%                     |
| GOLD (AUD)           | -10.1%             | 2.6%                   |

# ASX RESOURCES MARKET PREFORMANCE 2021 YTD – BY MARKET CAP QUARTILE



| QUARTILE                                   | MARKET CAP RANGE<br>\$A | LAST 3 MONTHS |  |  |  |  |
|--|-------------------------|---------------|--|--|--|--|
| FIRST                                      | +102M                   | +32.6%        |  |  |  |  |
| SECOND                                     | +36-102M                | +32.2%        |  |  |  |  |
| THIRD                                      | +14-36M                 | +10.1%        |  |  |  |  |
| FOURTH                                     | -14M                    | +4.1%         |  |  |  |  |
| AVERAGE – CHANGE ALL COMPANIES YTD +20.0%  |                         |               |  |  |  |  |
| MINIMUM MARKET CAP DISCUSSED HEREIN \$+36M |                         |               |  |  |  |  |

THE TOP HALF OF THE ASX RESOURCE BY MARKET CAP – GENERALLY PROVIDES LESS PROJECT RISK & ON AVERAGE BETTER RETURNS.

# BIGGEST WINNERS 2021 YTD - ITS BEAUTIFUL BEING GREEN





| CODE   | 3 MONTHS<br>PRICE RISE | THE PROMISE  |  |  |
|--|------------------------|--|--|--|
| PRL  | +523%                  | Combining Renewables Gas & Blue Hydrogen – Coastal WA                  |  |  |
| PH2/RLC  | +237%                  | Hydrogen Distribution Outlets E Coast Australia                        |  |  |
| НЖК  | +236%                  | Sedimentary Lithium USA – Mentions Benefits of Biden Policy            |  |  |
| IRD  | +107%                  | Planning to produce Green Iron Ore Pellets Eyre Pen - SA               |  |  |
| VUL  | +104%                  | Planning Zero Emission Geothermal + Lithium Brine – Germany            |  |  |
| ЕМН  | +98%                   | Targeting European Green Funds for a Lithium Project                   |  |  |
| ZEO  | +54%                   | Participant in a Clean & Green Investor Webinar 12 <sup>th</sup> March |  |  |
| RLC  | +50%                   | Green Iron Ore using Biochar instead of Coal                           |  |  |
| ATC  | +22.5%                 | Targeting Green Funds for its proposed HPA Plant Germany               |  |  |
| CLEAN GREEN PROMISE AVERAGE SHARE PRICE RISE 2021 IS +159% |                        |  |  |  |

**COMPARED TO THE AVERAGE FOR ALL RESOURCE COMPANIES + 20%** 

# COAL MIGHT BE AN OPPORTUNITY - DOWN 4% 2021 TO DATE



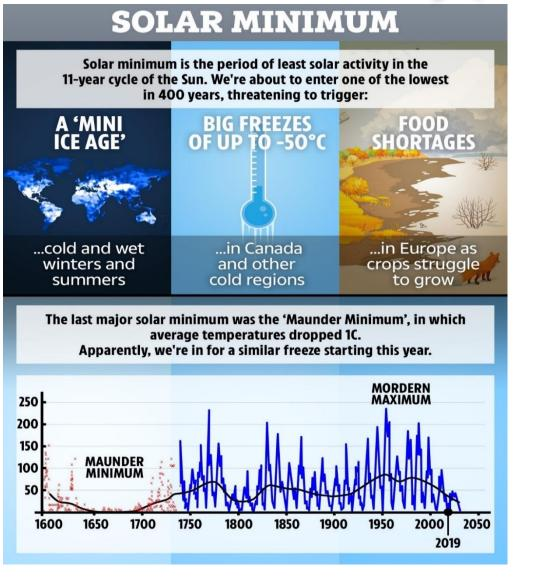
| WORSE HIT 2021 TO DATE |                     |           |               |  |  |  |
|------------------------|---------------------|-----------|---------------|--|--|--|
| TER                    | TERRACOM            | QLD MONG  | <b>-52.4%</b> |  |  |  |
| WEC                    | WHITE ENERGY COMPAN | USA       | -19.2%        |  |  |  |
| СКА                    | COKAL               | INDONESIA | <b>-18.7%</b> |  |  |  |
| ATU                    | ATRUM COAL          | CANADA    | <b>-13.8%</b> |  |  |  |

| THE OTHER LOCAL PLAYERS - 2021 TO DATE |                      |            |               |  |  |
|--|----------------------|------------|---------------|--|--|
| BCB                                    | BOWEN COKING COAL    | QUEENSLAND | 10.9%         |  |  |
| SMR                                    | STANMORE COAL        | QUEENSLAND | 7.7%          |  |  |
| YAL                                    | YANCOAL              | NSW QLD    | <b>-8.6</b> % |  |  |
| NHC                                    | NEW HOPE CORPORATION | QLD NSW    | <b>-7.8</b> % |  |  |
| CRN                                    | CORONADO GLOBAL      | QLD USA    | -7.7%         |  |  |
| WHC                                    | WHITEHAVEN COAL      | NSW QLD    | <b>-1.8</b> % |  |  |

#### **\* COAL USED IN ALL RENEWABLE EQUIPMENT**

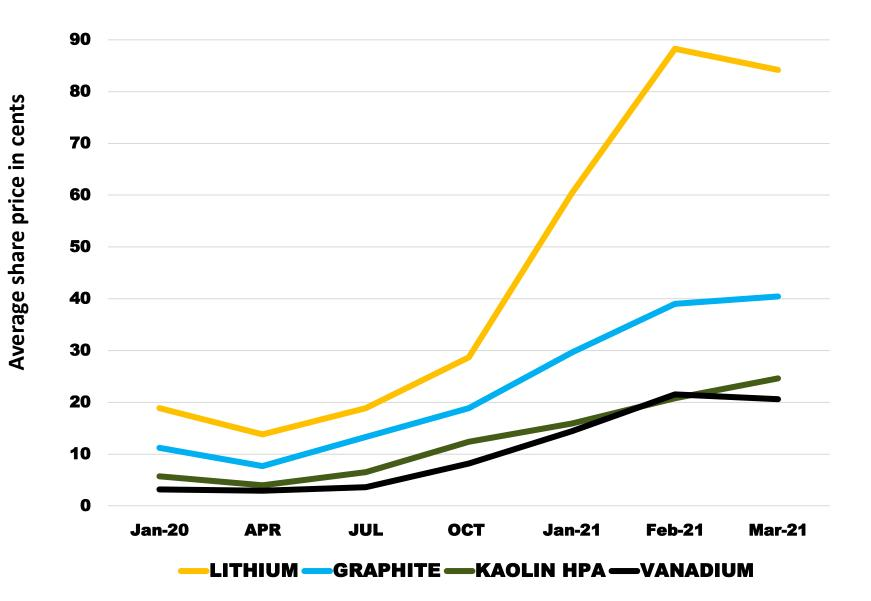
**\* PRODUCTION TO PEAK 2030+** 

# $\boldsymbol{\ast}$ will continue to fund QLD public needs.



#### **BATTERY MINERALS 2020 - 2021 YTD**





Big increase in average share price particularly of Lithium from Oct 20

Most Graphs have started to level out from Feb 21.

The exception is Kaolin HPA which just keeps growing.

So is there still value around?

MAYBE AS LITHIUM CARBONATE IS STILL ONLY 50% OF ITS 2018 PRICE

# BATTERY & TECH - 2021 TO DATE



| BESI | FPERFORMED 202 | 1 MARKET CA        | P +\$34M |
|------|----------------|--------------------|----------|
| RNU  | RENASCOR RES   | GRAPHITE           | 633.3%   |
| LKE  | LAKE RESOURCE  | LITHIUM            | 386.1%   |
| EGR  | ECOGRAF        | <b>GRAPHITE Ni</b> | 352.9%   |
| SYA  | SAYONA MININ   | LITHIUM            | 210.0%   |
| СОВ  | COBALT BLUE    | COBALT             | 200.0%   |
| PLL  | PEIDMONT LITH  | LITHIUM            | 160.6%   |
| ASN  | ANSON RESOURC  | LITHIUM NICKEL     | 164.5%   |
| FYI  | FYI RESOURCES  | KAOLIN HPA         | 160.0%   |
| IXR  | IONIC RARE EAR | RARE EARTHS        | 152.6%   |
| LPD  | LEPIDICO       | LITHIUM            | 144.4%   |
| СХО  | CORE EXPLOR    | LITHIUM            | 141.8%   |
| MLX  | METALS X       | TIN COPPER         | 123.8%   |
| MNB  | MINBOS RES     | RARE EARTHS        | 122.9%   |
| VML  | VITAL METALS   | RARE EARTHS        | 111.6%   |
| EMH  | EUROPEAN MET   | LITHIUM Sn         | 106.1%   |
| VUL  | VULCAN ENERG   | LITHIUM            | 104.2%   |

| WORS | ST PERFORMED 202    | 21 MARKET CAI  | P +\$34M       |
|------|---------------------|----------------|----------------|
| GGG  | GREENLAND           | RARE EARTH     | <b>-36.7</b> % |
| TLG  | TALGA RESOURCES     | GRAPHITE       | <b>-27.8</b> % |
| WKT  | WALKABOUT RES       | GRAPHITE       | -3.3%          |
| TON  | TRITON MINERALS     | GRAPHITE       | 0.0%           |
| REE  | RAREX LIMITED       | RARE EARTHS    | 0.0%           |
| CLE  | CYCLONE METALS      | RARE EARTHS    | 0.0%           |
| ТМТ  | TECHNOLOGY ME       | VANADIUM       | 1.4%           |
| LPI  | LITHIUM POWER INTE  | LITHIUM        | 1.9%           |
| SUV  | SUVO STRATEGIC      | HPA KAOLIN     | 7.4%           |
| KRR  | KING RIVER RESOURCE | VANADIUM Ti Au | 8.3%           |
| VRX  | VRX SILICA          | SILICA SAND    | 9.4%           |
| NTU  | NORTHERN MINERALS   | RARE EARTH     | 11.1%          |
| TNG  | TNG LIMITED         | VANADIUM       | 11.2%          |
| GXY  | GALAXY RESOURCES    | LITHIUM POTASH | 13.7%          |
| ORE  | OROCOBRE            | LITHIUM Bo     | 17.2%          |

# OIL GAS SHARE UP 38% & URANIUM SHARES UP 40% - 2021 YTD.



| BEST | BEST PERFORMED 2021 MARKET CAP +\$34M |               |        |  |  |  |
|------|---------------------------------------|---------------|--------|--|--|--|
| ХЅТ  | XSTATE RESOURC                        | USA           | 400.0% |  |  |  |
| PH2  | PURE HYDROGEN                         | AUST BOTSWANA | 347.1% |  |  |  |
| NGY  | NUENERGY GAS                          | INDONESIA     | 266.7% |  |  |  |
| BRK  | <b>BROOKSIDE ENER</b>                 | USA           | 228.6% |  |  |  |
| RLE  | REAL ENERGY                           | QUEENSLAND    | 210.3% |  |  |  |
| TPD  | TALON PETROLEU                        | UK            | 166.7% |  |  |  |
| EXR  | ELIXIR PETROLEUM                      | MONGOLIA USA  | 156.5% |  |  |  |
| SGC  | SACGASCO                              | USA           | 152.8% |  |  |  |
| VMY  | VIMY RESOURCES                        | WEST AUST NT  | 130.0% |  |  |  |
| PDN  | PALADIN ENERGY                        | NAMIBIA       | 119.0% |  |  |  |
| BMN  | BANNERMAN RESOU                       | NAMIBIA       | 85.7%  |  |  |  |
| IVZ  | INVICTUS ENERGY                       | ZIMBABWE      | 78.0%  |  |  |  |
| ΜΑΥ  | MELBANA ENERGY                        | CUBA          | 76.9%  |  |  |  |
| BOE  | BOSS ENERGY                           | SOUTH AUST    | 68.6%  |  |  |  |
| GRV  | GREENVALE MINING                      | QUEENSLAND    | 50.0%  |  |  |  |

|   | WORS | T PERFORMED 202     | 21 MARKET CAI | P +\$34M        |
|---|------|---------------------|---------------|-----------------|
| С | ÜE   | CUE ENERGY RESOURC  | WEST AUST NZ  | - <b>61.2</b> % |
| Α | NA   | ANSILA ENERGY       | POLAND        | <b>-38.9</b> %  |
| N | IZO  | NEW ZEALAND OIL GAS | NEW ZEALAND   | - <b>34.1</b> % |
| А | JQ   | ARMOUR ENERGY       | QUEENSLAND    | -32.2%          |
| C | OE   | COOPER ENERGY       | STH AUST VIC  | - <b>24.1</b> % |
| В | BLU  | BLUE ENERGY         | QLD NSW       | -21.9%          |
| c | DEL  | OTTO ENERGY         | USA LOUISIANA | -20.0%          |
| к | КО   | KINETIKO ENERGY     | SOUTH AFRICA  | -19.4%          |
| Þ | ATS  | AUSTRALIS OIL & GAS | USA           | <b>-16.4</b> %  |
| L | .CK  | LEIGH CREEK ENERGY  | SOUTH AUST    | -10.8%          |
|   |      | URAN                | NUM           |                 |
| Р | PEN  | PENINSULA ENERGY    | USA WYOMING   | -4.5%           |
| В | BKY  | BERKELEY ENERGIA    | SPAIN         | 5.8%            |
| E | RA   | ENERGY RESOURCES A  | NTH TERRITORY | 11.8%           |
| L | .OT  | LOTUS RESOURCES     | MALAWI        | 13.0%           |

# KEY METALS GROUP +16% - 2021 TO DATE Fe+29%, Ni +19%, Cu +12%, Zn +6%



| BEST | PERFORMED 202      | 1 MARKET CA   | P +\$34M       |
|------|--------------------|---------------|----------------|
| ACS  | ACCENT RESOURCES   | IRON GOLD     | 400.0%         |
| QPM  | QLD PACIFIC METALS | NICKEL        | <b>168.6</b> % |
| ARE  | ARGONAUT RESOURC   | COPPER Au     | 133.3%         |
| KGL  | KGL RESOURCES      | COPPER Ag     | 126.4%         |
| ICG  | INCA MINERALS      | COPPER Zn Au  | 123.2%         |
| C6C  | COPPER MOUNTAIN    | COPPER        | 103.0%         |
| MGU  | MAGNUM MINING      | IRON ORE GEMS | 101.8%         |
| IRD  | IRON ROAD          | IRON          | 96.4%          |
| GRR  | GRANGE RESOURCES   | IRON          | 82.8%          |
| MGT  | MAGNETITE MINES    | IRON          | 80.0%          |
| TRT  | TODD RIVER RESOUR  | ZINC COPPER   | 78.8%          |
| ZIM  | ZIMPLATS HOLDINGS  | PGM           | 74.2%          |
| ACB  | A-CAP ENERGY       | NICKEL Co     | 56.3%          |
| TAS  | TASMAN RESOURCES   | COPPER Au     | <b>54.3</b> %  |
| AOU  | AUROCH MINERALS    | NICKEL ZINC   | 37.9%          |
| G1A  | GALENA MINING      | ZINC          | 41.2%          |

| WORS | T PERFORMED 20      | 21 MARKET CAI      | P +\$34M        |
|------|---------------------|--------------------|-----------------|
| AZS  | AZURE MINERALS      | NICKEL             | - <b>61.9</b> % |
| ESR  | ESTRELLA RESOURCES  | NICKEL             | -47.5%          |
| FHS  | FREEHILL MINING     | IRON COPPER        | <b>-37.9</b> %  |
| CST  | CASTILE RESOURCES   | COPPER GOLD        | <b>-36.8</b> %  |
| NCZ  | NEW CENTURY RESOU   | ZINC               | -27.1%          |
| AML  | AEON METALS         | COPPER Ag Pb Zn    | -20.0%          |
| SGQ  | ST GEORGE MINING    | NICKEL Cu Au       | -20.0%          |
| WSA  | WESTERN AREAS       | NICKEL             | <b>-17.8%</b>   |
| SVY  | STAVELY MINERALS    | COPPER Au          | -14.9%          |
| FEX  | FENIX RESOURCES     | IRON Au Cu         | -11.3%          |
| RVR  | RED RIVER RESOURCES | ZINC GOLD Pb Cu Ag | -11.3%          |
| DME  | DOME GOLD MINES     | IRON Cu Au         | -10.8%          |
| POS  | POSEIDON NICKEL     | NICKEL Li          | -10.4%          |
| MCR  | MINCOR              | NICKEL Au          | <b>-9.8</b> %   |
| ENR  | ENCOUNTER RESOURC   | COPPER             | <b>-8.8</b> %   |
| CPN  | CASPIN RESOURCES    | NICKEL             | <b>-7.8</b> %   |



-54.3%

-45.9%

-45.5%

-42.8%

-39.3%

-33.2%

-32.9%

-31.1%

-30.9%

-30.6%

-30.6%

-29.7%

-29.2%

-28.4%

-28.1%

-25.8%

# **GOLD +2.6% - 2021 YTD**

LEX

HMX

PUR

ODY

ASO

LRS

TNR

LCY

WWI

IVR

FFX

MAN

CWX

ARD

VRC

KRM

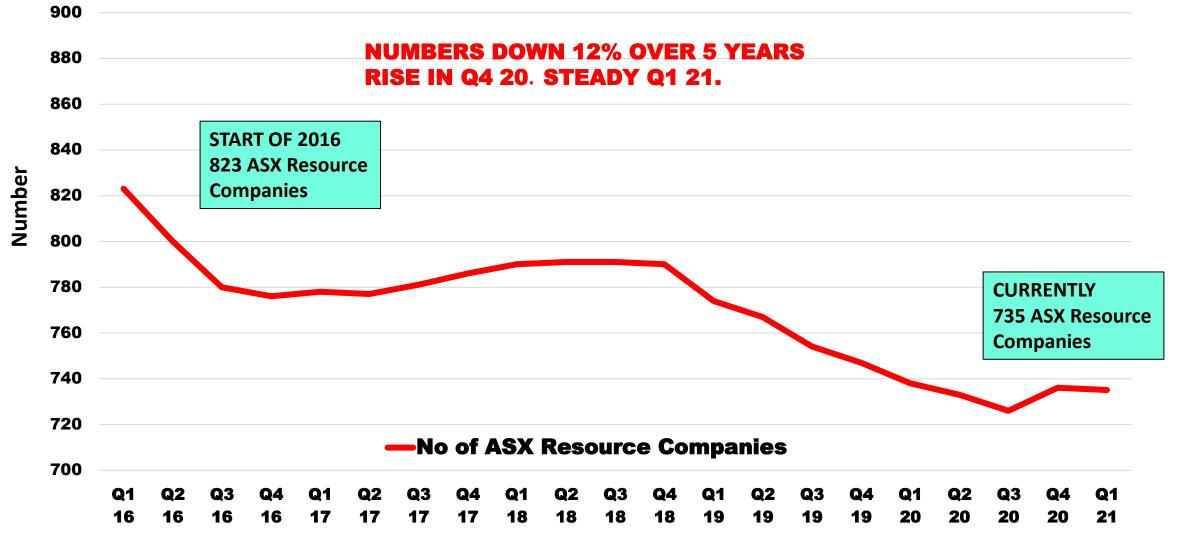
| BES'       | T PERFORMED 202   | 21 MARKET CAP   | P +\$34M | v   | ORST PERFORMED 20    | 21 MARKET    |
|------------|-------------------|-----------------|----------|-----|----------------------|--------------|
| EX         | LEFROY EXPLORATIO | WEST AUST       | 230.8%   | E2M | E2 METALS            | ARGENTINA    |
| МХ         | HAMMER METALS     | WEST AUST       | 171.4%   | STN | SATURN METALS        | WEST AUST    |
| PUR        | PURSUIT MINERALS  | USA             | 165.2%   | SIH | SIHAYO GOLD          | INDONESIA    |
| DDY        | ODYSSEY GOLD      | WEST AUST       | 132.6%   | BGL | BELLEVUE GOLD        | WEST AUST    |
| <b>ASO</b> | ASTON MINERALS    | CANADA          | 100.0%   | ARV | ARTEMIS RESOURCES    | WEST AUST    |
| LRS        | LATIN RESOURCES   | NSW ARG         | 96.7%    | WMX | WILUNA MINING        | WEST AUST    |
| NR         | TORIAN RESOURCES  | WEST AUST       | 87.1%    | AAR | ANGLO AUSTRALIAN     | WEST AUST    |
| LCY        | LEGACY IRON ORE   | WEST AUST       | 75.0%    | AZY | ANTIPA MINERALS      | WEST AUST    |
| vwi        | WEST WITS         | STH AFRICA WA   | 69.6%    | тѕо | TESORO RESOURCES     | CHILE        |
| IVR        | INVESTIGATOR      | SOUTH AUST      | 58.5%    | RED | <b>RED 5 LIMITED</b> | WEST AUST    |
| FFX        | FIREFINCH         | MALI            | 55.2%    | KIN | KIN MINES            | WEST AUST    |
| ΛAN        | MANDRAKE RESO     | NTH TERR        | 54.3%    | KAI | KAIROS MINERALS      | WEST AUST    |
| <b>WX</b>  | CARAWINE RESOURC  | VIC WA          | 40.0%    | ΟΚυ | OKLO RESOURCES       | MALI         |
| ARD        | ARGENT MINERALS   | NSW             | 39.1%    | ALK | ALKANE RESOURCES     | NSW          |
| VRC        | VOLT RESOURCES    | GUINEA TANZANIA | 36.4%    | FFR | FIREFLY RESOURCES    | WEST AUST    |
| RM         | KINGROSE          | INDONESIA       | 36.1%    | GPR | GEOPACIFIC RESOURCE  | PNG CAM FIJI |

### THE LIKELY SUCCESS OF SPINNING OUT A NON CORE ASSET



#### CHANGES IN NUMBER OF LISTED COMPANIES

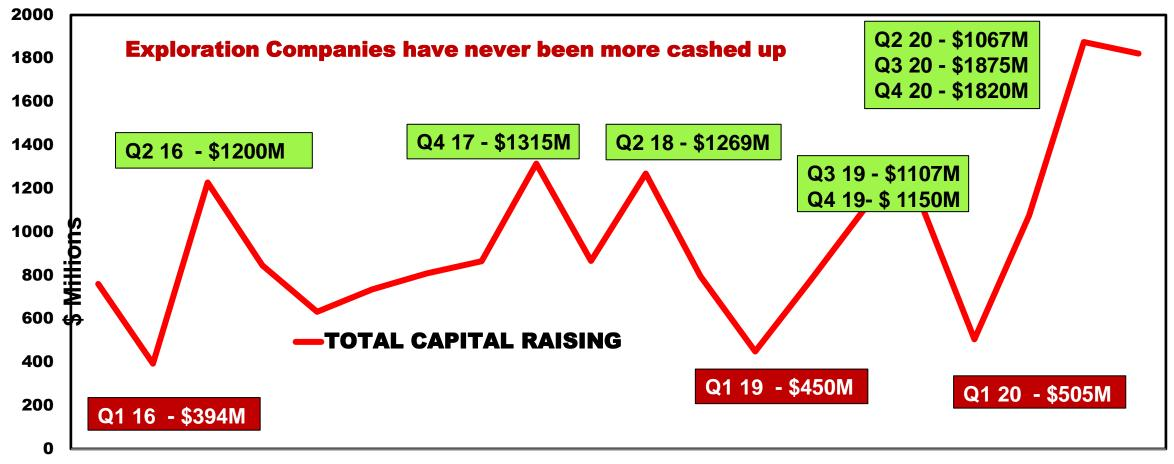
2016 TO 2021



**INFORMATION FROM – AUSTEXDATA** 

**APPENDIX 5B CASH FLOW REPORTS** TOTAL CAPITAL RAISINGS – PAST 5.5 YEARS –QoQ





Q4 15 Q1 16 Q2 16 Q3 16 Q4 16 Q1 17 Q2 17 Q3 17 Q4 17 Q1 18 Q2 18 Q4 18 Q1 19 Q2 19 Q3 19 Q4 19 Q1 20 Q2 20 Q3 20 Q4 20

| Total Cash | Q4 20 \$M | Q3 20 \$M | Q2 20 \$M | Q1 20 \$M | Q4 19 \$M |
|------------|-----------|-----------|-----------|-----------|-----------|
| Held       | 5368      | 4884      | 3914      | 3845      | 4025      |

**INFORMATION FROM – AUSTEXDATA** 

# **RECENT LISTINGS - SHARE PRICE CHANGE SINCE LISTING**



| OCT 20 -LISTINGS |                  |             |             |                 |  |  |  |  |  |  |
|------------------|------------------|-------------|-------------|-----------------|--|--|--|--|--|--|
| NMR              | NATIVE MINERALS  | QUEENSLAND  | COPPER Au   | 36.5%           |  |  |  |  |  |  |
| SNG              | SIREN GOLD       | NEW ZEALAND | GOLD        | 28.6%           |  |  |  |  |  |  |
| M2R              | MIRAMAR RESOURCE | WEST AUST   | GOLD        | 7.0%            |  |  |  |  |  |  |
| MEG              | MEDADO GOLD      | ETHOPIA     | GOLD        | - <b>17.6</b> % |  |  |  |  |  |  |
| PAM              | PAN ASIA METALS  | THAILAND    | TUNGSTEN Li | <b>-33.3</b> %  |  |  |  |  |  |  |

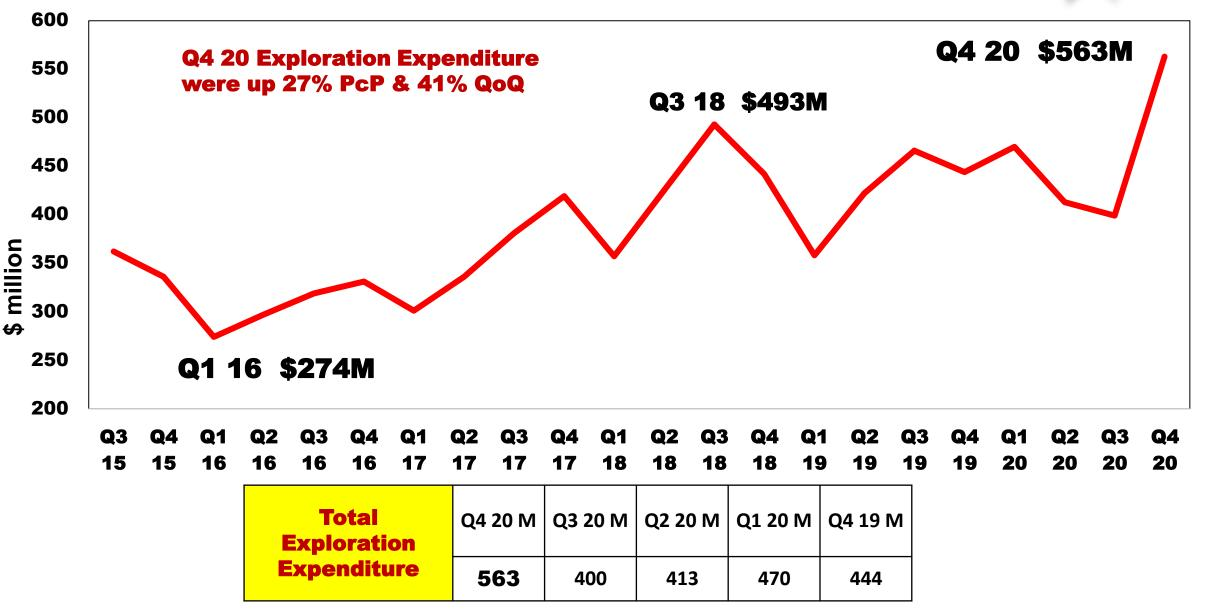
|     | DEC 21 – LISTINGS   |            |           |                 |  |  |  |  |  |  |  |
|-----|---------------------|------------|-----------|-----------------|--|--|--|--|--|--|--|
| DM1 | DESERT METALS       | WEST AUST  | NICKEL    | 63.6%           |  |  |  |  |  |  |  |
| BNZ | BENZ MINING         | CANADA     | GOLD Cu   | <b>40.8%</b>    |  |  |  |  |  |  |  |
| АКО | AKORA RESOURCES     | MADAGASCAR | IRON ORE  | 31.5%           |  |  |  |  |  |  |  |
| ERW | ERRAWARRA RESOUR    | WEST AUST  | NICKEL    | <b>28.6</b> %   |  |  |  |  |  |  |  |
| AUN | AURUMIN LIMITED     | WEST AUST  | GOLD      | 16.7%           |  |  |  |  |  |  |  |
| KFM | KINGFISHER MINING   | WEST AUST  | COPPER Au | 16.7%           |  |  |  |  |  |  |  |
| RCR | RINCON RESOURCES    | WEST AUST  | GOLD Cu   | 16.7%           |  |  |  |  |  |  |  |
| BPM | <b>BPM MINERALS</b> | WEST AUST  | GOLD Ni   | 14.9%           |  |  |  |  |  |  |  |
| PRS | PROSPECH LIMITED    | SLOVAKIA   | GOLD      | - <b>42.9</b> % |  |  |  |  |  |  |  |

| NOV 20-LISTINGS |                     |           |              |                 |  |  |  |  |  |  |
|-----------------|---------------------|-----------|--------------|-----------------|--|--|--|--|--|--|
| CPN             | CASPIN RESOURCES    | WEST AUST | NICKEL       | 67.7%           |  |  |  |  |  |  |
| DEX             | DUKE EXPLORATION    | QLD       | COPPER Au Ag | <b>21.9</b> %   |  |  |  |  |  |  |
| PF1             | PATHFINDER RESOURCE | ARGENTINA | GOLD         | 0.0%            |  |  |  |  |  |  |
| WAK             | WA KAOLIN           | WEST AUST | HPA KAOLIN   | <b>-14.3</b> %  |  |  |  |  |  |  |
| МНК             | METAL HAWK          | WEST AUST | GOLD         | - <b>17.6</b> % |  |  |  |  |  |  |

| JAN 21 – LISTINGS |                        |          |             |        |  |  |  |
|-------------------|------------------------|----------|-------------|--------|--|--|--|
| AGC               | AUSTRALIAN GOLD COPPER | NSW      | GOLD COPPER | -14.3% |  |  |  |
| TRN               | TORRENS MINING         | VICTORIA | GOLD        | -25.0% |  |  |  |

|     | FEB 21 – LISTINGS |           |      |                |  |  |  |  |  |  |
|-----|-------------------|-----------|------|----------------|--|--|--|--|--|--|
| M24 | MAMBA RESOURCES   | WEST AUST | GOLD | 16.7%          |  |  |  |  |  |  |
| WSR | WESTAR RESOURCES  | WEST AUST | GOLD | 0.0%           |  |  |  |  |  |  |
| PVW | PVW RESOURCES     | WEST AUST | GOLD | -33.3%         |  |  |  |  |  |  |
| AWJ | AURIC MINING      | WEST AUST | GOLD | - <b>38.9%</b> |  |  |  |  |  |  |

#### APPENDIX 5B CASH FLOW REPORTS TOTAL DIRECT EXPLORATION EXPENDITURE OVER THE PAST 5.5 YEARS QoQ



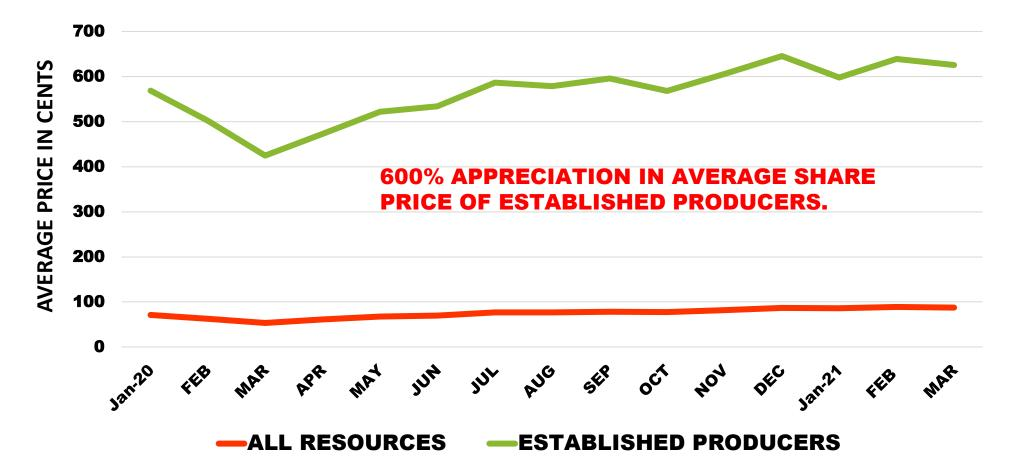
**INFORMATION FROM – AUSTEXDATA** 

USTEX



### **ESTABLISHED PRODUCERS & THE AVERAGE ASX RESOURCE COMPANY**

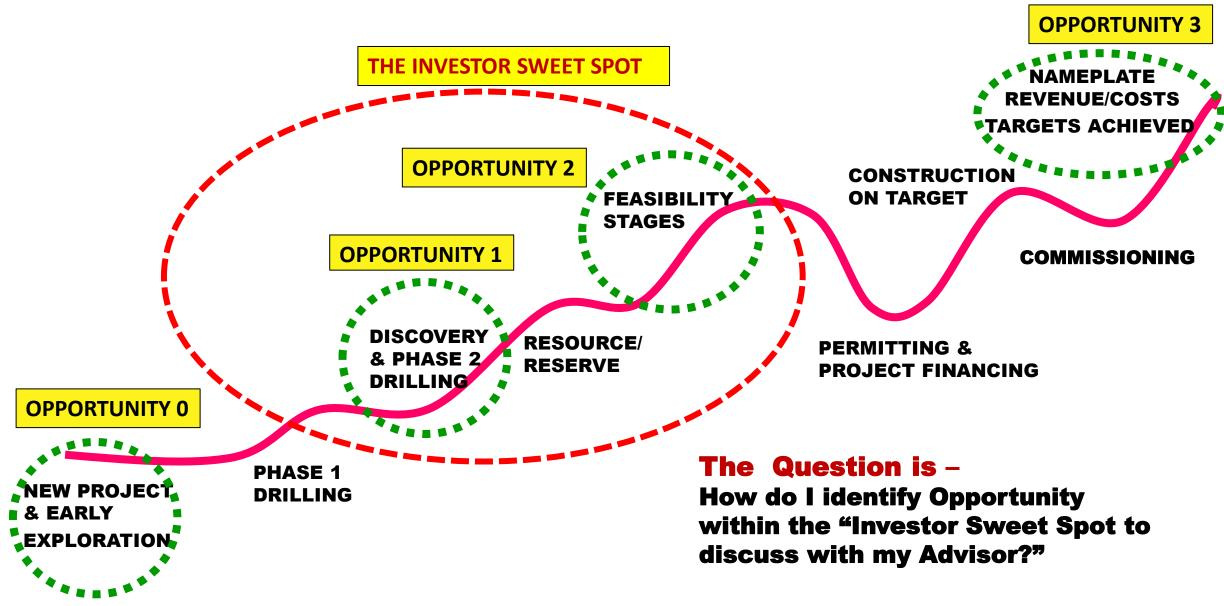
THERE IS A BIG GAP BETWEEN THE AVERAGE SHARE PRICE 2020 -2021 YTD



### **TYPICAL SHARE PRICE CURVE**



### - AS A RESOURCE PROJECT STATUS SUCCESSFULLY MATURERS.



# AUSTEX – SUPPORTING - RESOURCE SECTOR MANAGEMENT & INVESTORS



DAILY RESOURCES OPPORTUNITIES REPORT

AUTHORED BY: ROB MURDOCH FAusIMM (CP - Geology & Management) FAIG Ustexresources.com | austexresources.com

#### COMPANIES MENTIONED IN TODAYS REPORT

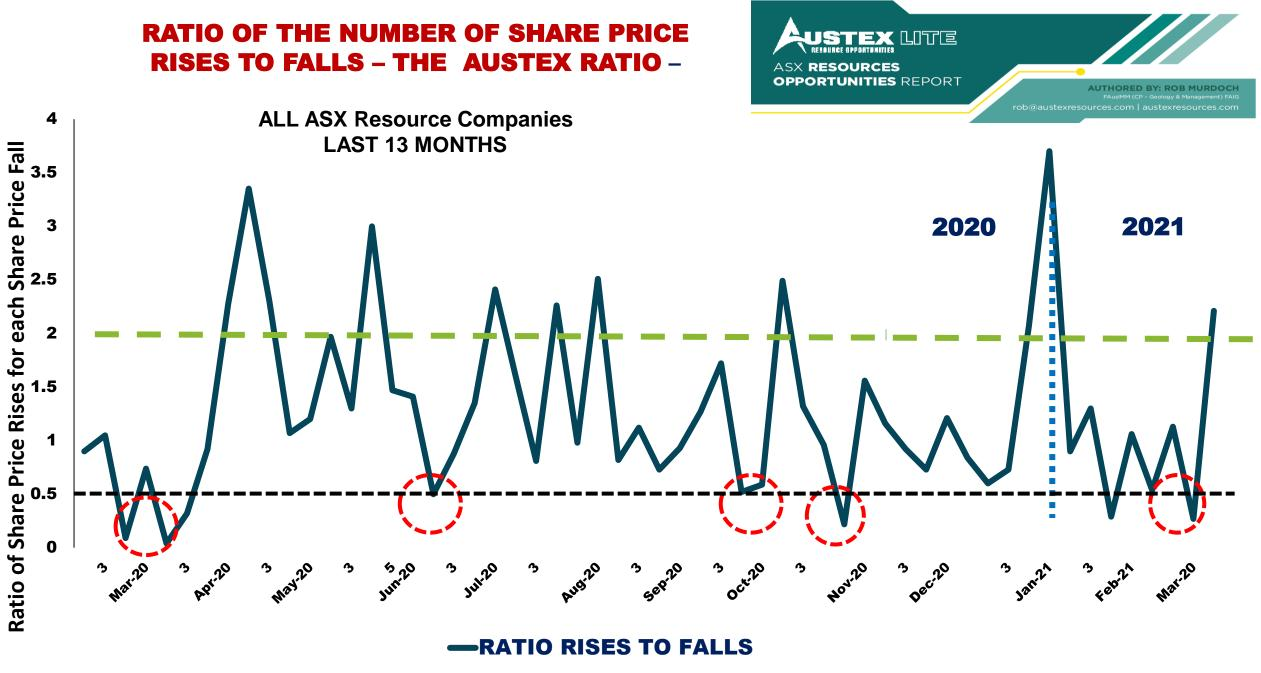
MONDAY NOVEMBER 2nd, 2020.

| GOLD | ) & COPPER PROJE    | CTS | GOLD | & COPPER PROJ<br>(Continued) | ECTS | MET | ASE. BULK, MINO<br>ALS URANIUM CO<br>ERTILISER PROJEC | DAL |     | . GAS, BATTERY<br>NOLOGY MINER<br>PROJECTS |      |
|------|---------------------|-----|------|------------------------------|------|-----|---|-----|-----|--|------|
| AVW  | AVIRA RESOURCES     | G   | MAU  | MAGNETIC RESOU               | F    | AQC | AUSTRALIAN PACIFI                                     | Т   | ASM | AUSTRALIAN STRA                            | с    |
| AWV  | ANOVA METALS        | F   | MEI  | METEORIC RESOU               | Ε    | ASQ | AUSTRALIAN SILICA                                     | G   | AVL | AUSTRALIAN VAN                             | с    |
| AX8  | ACCELERATE RESOU    | E   | MGV  | MUSGRAVE MINE                | С    | BCB | BOWEN COKING  | н   | BYE | BYRON ENERGY                               | В    |
| ccz  | CASTLLO COPPER      | G   | MVL  | MARVEL GOLD                  | н    | CNJ | CONICO LIMITED  | Α   | LCK | LEIGH CREEK ENER                           | с    |
| CST  | CASTILE RESOURCES   | E   | NWC  | NEW WORLD RES                | Е    | DRR | DETERRA ROYALTIES                                     | Т   | LIO | LION ENERGY                                | G    |
| DDD  | <b>3D RESOURCES</b> | с   | NXM  | NEXUS MINERALS               | Ε    | IBG | IRONBARK ZINC   | с   | NTU | NORTHERN MINE                              | F    |
| FNT  | FONTIER RESOURCE    | G   | PF1  | PATHFINDER RESO              | A1   | PAN | PANORAMIC RESO  | в   | NZO | NZ OIL AND GAS                             | F    |
| GBR  | GREAT BOULDER       | Е   | RED  | <b>RED 5 LIMITED</b>         | в    | SRK | STRIKE RESOURCES                                      | с   | RLE | REAL ENERGY                                | F    |
| GIB  | GIBB RIVER GOLD     | с   | RML  | <b>RESOLUTION MIN</b>        | F    |     |   |     | TLG | TALGA RESOURCE                             | с    |
| GMN  | GOLD MOUNTAIN       | F   | RMX  | <b>RED MOUNTAIN</b>          | G    |     |   |     |     |  |      |
| HLX  | HELIX RESOURCES     | F   | SCN  | SCORPION MINER               | G    |     |   |     |     |  |      |
| HNR  | HANNANS LIMITED     | н   | SVY  | STAVELY MINERAL              | Е    |     |   |     |     |  |      |
| LCL  | LOS CHEROS          | F   | TMZ  | THOMSON RESOU                | F    |     |   |     |     |  |      |
|      |                     |     | AVL  | AUSTRALIAN VANA              | DIUM | LCK | LEIGH CREEK ENER                                      | GY  | ORN | ORION MINERA                               | LS   |
|      | INVESTOR            |     | BRB  | BREAKER RESOU                | RCES | мнс | MANHATTEN COF   | RP  | SFX | SHEFFIELD RESOU                            | RCES |
| PF   | RESENTATION         | S   | BSE  | BASE RESOURC                 | ES   | NMT | NEOMETALS   |     | STA | STRANDLINE RESC                            | URCE |
|      |                     |     | CYL  | CATALYST MET                 | ALS  | ОВМ | ORA BANDA MINII                                       | NG  |     |  |      |

#### **AUSTEX DAILY REPORT SECTIONS**

- A= New deals
- A1 = New Listings
- **B** = **Production**
- **C** = **Project Appraisal**
- **D** = Resource/Reserves
- E = Drill intersections
- F = Drilling in progress/planned
- **G** =Targeting Exploration
- H = Capital Raisings
- I = Debt Corporate
- **P** = **Presentations**

JOIN RESOURCE COMPANIES; FUNDS MANAGERS; SERVICE INDUSTRY CONSULTANTS; INVESTORS.



**MINIMUM RATIOS OCCURRED JUNE, OCT, NOV & MAR** 

# ALSO, EACH WEEK IN THE AUSTEX LITE

# TABLE 9 - TOP HALF BY MARKET CAP ONLYBIGGEST FALLS - OVER THE LAST MONTH

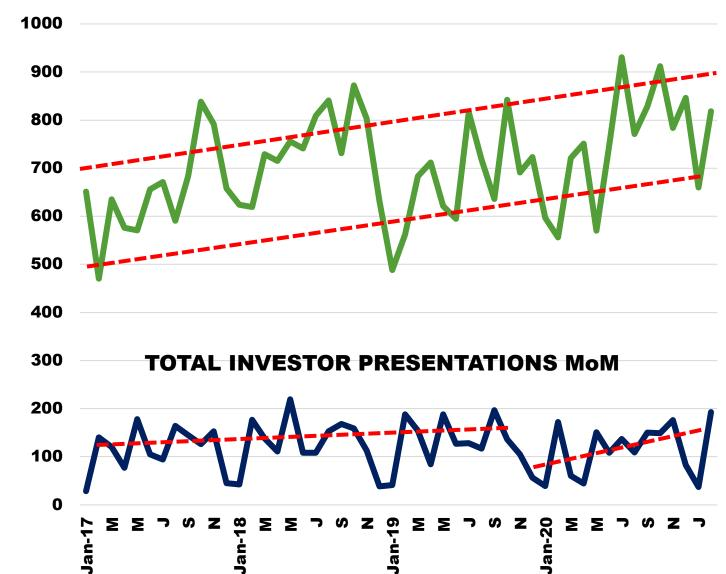
| CODE | COMPANY                | LOCATION    | COMMODITY   | % SHARE PRICE FALL<br>1 MONTH | MARKET<br>CAP \$M |
|------|------------------------|-------------|-------------|-------------------------------|-------------------|
| LCY  | LEGACY IRON ORE        | WEST AUST   | GOLD IRON   | -48.1%                        | 1.4               |
| TER  | TERRACOM               | QLD MONG    | COAL        | -39.3%                        | 8.8               |
| AOU  | AUROCH MINERALS        | WA SA       | NICKEL ZINC | -34.4%                        | 20                |
| AZS  | AZURE MINERALS         | WEST AUST   | NICKEL      | -32.2%                        | 30.5              |
| INF  | INFINITY LITHIUM       | SPAIN GABON | LITHIUM     | <b>-32.0%</b>                 | 17                |
| GAL  | GALILEO MINING         | WEST AUST   | GOLD        | <b>-30.6%</b>                 | 25                |
| ВСК  | <b>BROCKMAN MINING</b> | WEST AUST   | IRON        | -30.0%                        | 3.5               |
| AGY  | ARGOSY MINERALS        | ARGENTINA   | LITHIUM     | -30.0%                        | 10.5              |
| PEN  | PENINSULA ENERGY       | USA WYOMING | URANIUM     | -30.0%                        | 10.5              |
| AAR  | ANGLO AUSTRALIAN       | WEST AUST   | GOLD        | -27.7%                        | 9.4               |

#### **OPPORTUNITY TO DISCUSS WITH YOUR ADVISOR**

ASX RESOURCES OPPORTUNITIES REPORT

AUTHORED BY: ROB MURDOCH FAusIMM (CP - Geology & Management) FAIG @austexresources.com | austexresources.com

#### **AUSTEX DAILY**



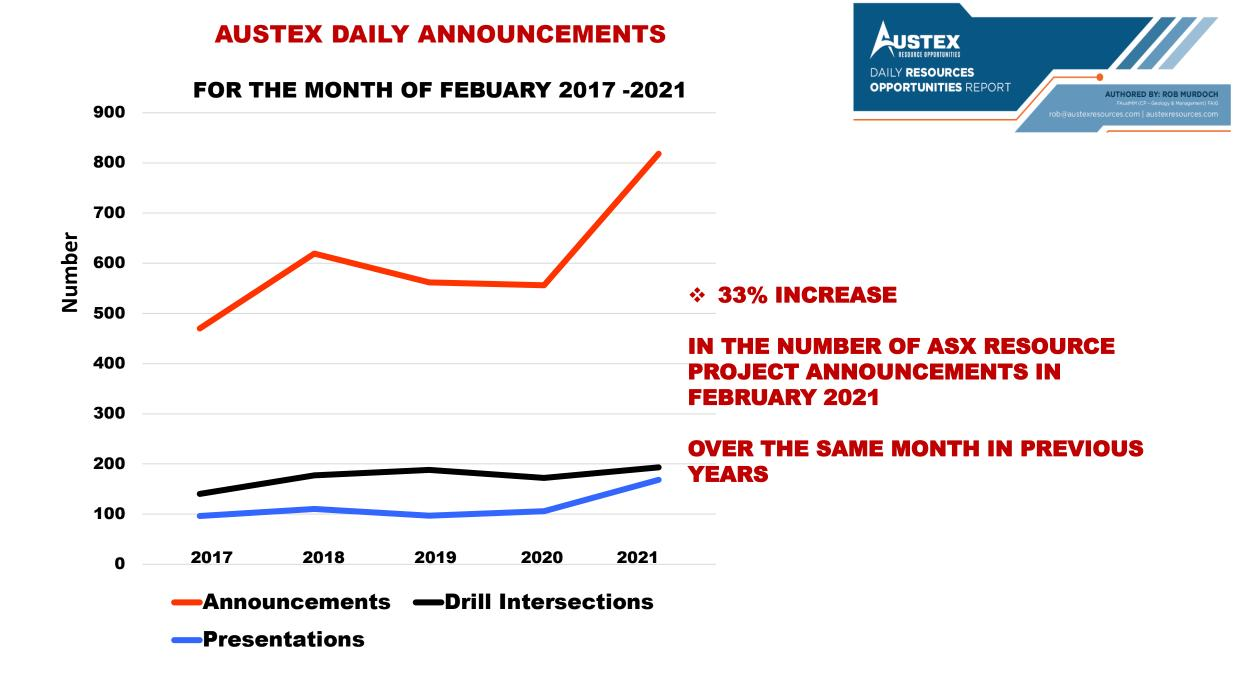
ANNOUNCEMENTS

PRESENTATIONS

#### **TOTAL ANNOUNCEMENTS MoM -LAST 4 YEARS**

DAILY RESOURCES OPPORTUNITIES REPORT AUTHORED BY: ROB MURDOCH FaultMt (CP - Geology & Management) FAIG rob @iaustexresources.com | austexresources.com

- The AUSTEX DAILY reviews & summarises every technical ASX Project announcement & Every Investor Presentation.
- AROUND 6% GROWTH pa in Announcements.
- **43,000 TO DATE,** Made up of 36,700 announcements & 6,300 Investor Presentations





#### FOR MORE DETAILS ON OUR SERVICES IN RESOURCE OPPORTUNITIES

Email <u>rob@austexresources.com</u> Phone 0418712011 DAILY RESOURCES OPPORTUNITIES REPORT

**OPPORTUNITIES** REPORT

RESOURCE OPPORTUNITIES

ASX RESOURCES

> AUTHORED BY: ROB MURDOCH FAusIMM (CP - Geology & Management) FAIG Daustexresources.com | austexresources.com

> > **AUTHORED BY: ROB MURDOCH**

# A PROFESSIONALCRITIQUE OF EVERY ASX RESOURCE ANNOUNCEMENT EVERY COMMODITY EVERY DAY

### **IN JULY 2021 AUSTEX IS 50 YEARS OLD**



A WEEKLY LOOK AT RESOURCE COMMODITY PRICESAND HOW THE MARKET HAS RESPONDED.